

## **Dial Indicators**

### **SERIES 2** — Metric Standard Type

Series 2 dial indicators are Mitutoyo's most popular and have the widest application.

### **FEATURES**

- Standard 0.01mm graduation dial gages having an outer frame with an outside diameter of 57mm. All types come with limit pins and an outer-frame clamp as standard.
- The outer clamp and lifting lever (optional) can be attached to either the right or left side. These parts can be easily installed and removed without tools.
- Secured adhesion between the outer frame and crystal, as well as the use of an O-ring, protect against water and oil permeation via the front face.
- The stem spindle is made of high-strength quench-hardened stainless steel for longevity.
- A carbide contact point is used.
- The grand gear uses stainless steel that is resistant to wear and deformation.
- Application of a hard coating on the surface of the crystal makes the gage highly scratch- and chemical-resistant.



2X Long stem type



Jeweled bearing type





w/ damper at



Shockproof type



w/ coaxial revolution



Reverse reading type



ISO/JIS type

#### **SPECIFICATIONS**

Metric Stem dia. ø8mm M2.5 x 0.45 Thread



20465 20465-09



20465-60



Vietric Stem dia. øsmm Mz.5 x 0.45 i firead															
Graduation	Range	Range / Rev	Dial reading	Order No.		Accuracy	Measuring	3	O	<b>Z</b> 2X	<b>₩</b>	$\Box$	M	Ð	
				w/ lug	Flat-back		Force			اتنا			L	+-	ك
0.001mm	1mm	(0.1mm)	0-100	2110S-10	2110SB-10	±0.005mm	1.5N or less	~			~	~			
0.001mm	1mm	(0.1mm)	0-100	2110S-70	2110SB-70	±0.005mm	2.0N or less	1	<b>V</b>		•	~			
0.001mm	1mm	(0.2mm)	0-100-0	21095-10	2109SB-10	±0.005mm	1.5N or less	1			•				
0.001mm	1mm	(0.2mm)	0-100-0	2109S-70	2109SB-70	±0.005mm	2.0N or less	1	1		~				
0.001mm	2mm	(0.2mm)	0-100-0	21135-10	2113SB-10	±0.007mm	1.5N or less	1			~				
0.001mm	5mm	(0.2mm)	0-100-100	21185-10	2118SB-10	±0.010mm	1.5N or less				~				
0.001mm	5mm	(0.2mm)	0-100-0	21195-10	2119SB-10	±0.010mm	1.5N or less				~				
0.005mm	5mm	(0.5mm)	0-50	21245-10	2124SB-10	±0.012mm	1.5N or less				~				
0.01mm	5mm	(1mm)	0-100	20445	2044SB	±0.012mm	1.4N or less								
0.01mm	5mm	(1mm)	0-100	20445-09	2044SB-09	±0.013mm	1.4N or less	1							
0.01mm	5mm	(1mm)	0-100	20445-60	2044SB-60	±0.012mm	2.5N or less		1						
0.01mm	5mm	(1mm)	0-50-0	20455	2045SB	±0.012mm	1.4N or less							~	
0.01mm	10mm	(1mm)	0-100	20465	2046SB	±0.013mm	1.4N or less								
0.01mm	10mm	(1mm)	0-100	2046S-09	2046SB-09	±0.015mm	1.4N or less	~							
0.01mm	10mm	(1mm)	0-100	20465-60	2046SB-60	±0.013mm	2.5N or less		~						
0.01mm	10mm	(1mm)	0-100	2310S-10	2310SB-10	±0.015mm	1.4N or less				~		~		
0.01mm	10mm	(1mm)	100-0	29025	2902SB	±0.013mm	1.4N or less							~	
0.01mm	10mm	(1mm)	0-50-0	20475	2047SB	±0.013mm	1.4N or less								
0.01mm	20mm	(1mm)	0-100	2050S	2050SB	±0.020mm	2.0N or less								1
0.01mm	20mm	(1mm)	0-100	2050S-60	2050SB-60	±0.020mm	2.5N or less		~						
0.01mm	20mm	(1mm)	0-100	2050S-19	2050SB-19	±0.020mm	2.0N or less	~			~				~
0.01mm	20mm	(1mm)	0-100	2320S-10	2320SB-10	±0.020mm	2.0N or less				~		~		~
0.01mm	30mm	(1mm)	0-100	20525	2052SB	±0.025mm	2.5N or less								~
0.01mm	30mm	(1mm)	0-100	2052S-19	2052SB-19	±0.025mm	2.5N or less	1			~				~
0.01mm	30mm	(1mm)	0-100	2330S-10	2330SB-10	±0.025mm	2.5N or less				~		~		~
0.01mm	30mm	(1mm)	100-0	29525	2952SB	±0.025mm	2.5N or less							<b>/</b>	<b>'</b>

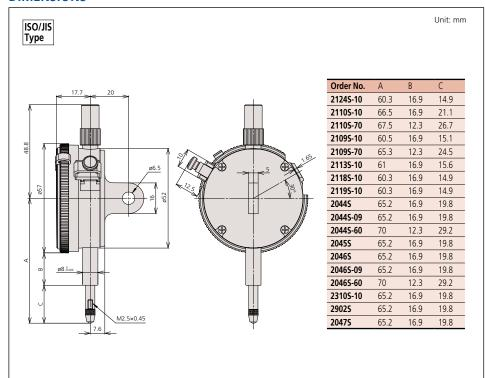
<sup>\*</sup>Use in a vertical position only (contact point downward).

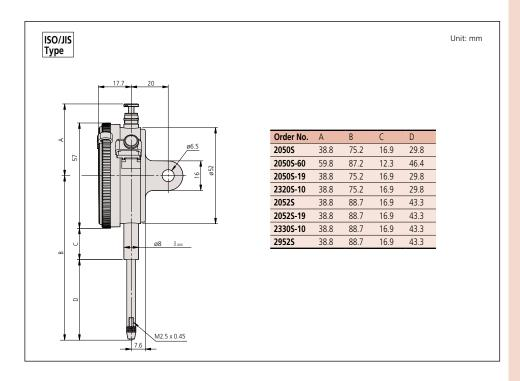


# **Dial Indicators**


### **SERIES 2 — Metric Standard Type**

### **DIMENSIONS**











2044S-60 2044S-09

20455

### **Optional Accessories**

Backs (See page F-33.) Contact points (See page F-34.)